



**KM SERIES** 









# MEET THE HOSHIZAKI CRESCENT

Experience the next generation of ice making with the Hoshizaki Crescent Edge Ice Maker! Hoshizaki Crescent Ice Makers, produces clear, crescent-shaped ice that is built from the inside out with an internal temperature of -4°C. One of the most striking features of our Crescent Edge Ice is its unique round form and flat bottom with two small winglets. This form is easy to blend, is perfect to use as a drink chiller or for use with soft drinks as it is tasteless, absolutely clear, and slow melting. With its rounded yet edgy form, Hoshizaki Crescent Ice will not cluster inside the ice chest and is always ready to be scooped out easily for immediate use.



# **ABOUT THE RANGE**

Hoshizaki's commercial Ice Machines are designed to last and made from durable materials, ensuring long-lasting reliability and value for your business.

Each crescent ice machine is equipped with CycleSaver® technology and is built with a double-sided evaporator, uniquely crafted in stainless steel, which produces ice on both sides, resulting in more ice in less amount of time. The auto-rinse cycle eliminates most minerals and impurities, resulting in amazingly clear ice that is perfect for any type of drink.

As Hoshizaki Crescent units come in multiple self-contained, modular options, the series is considered to be a true all-rounder - suitable for all requirements, purposes, locations and budgets. Modular crescent units are also used for dispenser post mix drinks & DB Ice Dispenser Range.

## **DOUBLE THE PROTECTION**



The improved double evaporator with it's double sided, stainless steel surface makes the same amount of ice in half the time.

## MAXIMUM HYGIENE



The compartmentalised interior of the ice maker is a smart design feature to boost the food safety, as it protects the water circuit from any outside contamination.

## **FLEXIBILITY**



Need to increase your production capacity? The variable setup with modular bins and bases allow the user to mix and match depending on individual requirements and conditions.

## **USAGE AREAS**



Hospitality









Healthcare

Food processing





## **DAMAGELESS BOTTLE COOLING**

The ice is hard and compact, but thanks to the smooth, round surface it is the ideal ice type to prevent damages to bottles and labels.



## **OPTIMAL ICE TEMPERATURE**

The temperature of the ice is exactly 0°C cold, hence unpleasant 'freezeburns' are prevented. The ice is completely clear, allowing the produce to be covered entirely, which helps to maintain optimal temperatures around your vulnerable and delicate foods.



#### **APPETIZING DISPLAY**

Due to the crystal clear ice, you can present your produce completely covered and perfectly protected, but still visible to your customer.



## THE EDGE

The most unbeaten characteristic of Hoshizaki's Crescent Ice is its unique form which allows splash-free serving of post mix soft drinks, whilst being the most economical ice, as it offers an optimal drink discplacement.



#### **CHILLING DRINKS**

Due to 0% impurities, the ice is perfectly tasteless and the optimal base for your cocktail creations.



#### **NO CLUSTER**

Round edges of the ice prevent clustering when keeping it in buckets for beverage cooling or in a fresh meat, fish or buffet display. Fresh produce or buffet bowls can be rearranged constantly, without any comprimises on texture or taste of the produce.



## **EVERCHECK**

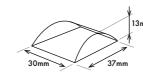
- Specifically developed for the Crescent Ice Makers
- Visible and audible alarm when maintenance assistance is reauired
- Main service and maintenance routines can be carried out through the front access
- Controls are located in a dry environment, greatly improving electrical component reliability

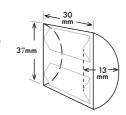


## CYCLESAVER

- Hoshizaki's Crescent Ice Makers produces the same quantity of ice in half as many cycles
- Fewer cycles per day results in increased longevity and
- Reduced operating cycles by half, while producing the same quantity of ice compared to competitors

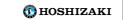






**DOUBLE SIDED EVAPORATOR** 













# **SELF CONTAINED ICE MAKERS**

Ice maker with built-in storage bin





#### **KM-40C HC**

Production Capacity/24 h: 41 kg Bin Capacity: 16kg 91000147 Compatible Water Filter HLF10 Filter System (sold separately)

\*Height including hex bolt legs





## **KM-80C HC**

Production Capacity/24 h: 68kg Bin Capacity: 34kg 91000149 Compatible Water Filter HLF10 Filter System (sold separately)

\*Height including hex bolt legs







#### KM-60C HC

Production Capacity/24 h: 52kg Bin Capacity: 23kg 91000148 Compatible Water Filter HLF10 Filter System (sold separately)

\*Height including hex bolt legs





#### **KM-140C HC**

Production Capacity/24 h: 130kg Bin Capacity: 55kg 91000910 Compatible Water Filter HLF20 Filter System (sold separately)

\*Height includes 139-162mm legs



# **MODULAR**

Ice making head only. Ice Bins Sold Separately. Topkit may be required with some modular head and bin combinations.













KM-660MAJ-E

Production Capacity/24 h: 280kg 91000126 Compatible Bins: B-301 SA, B-501 SA, B-801 SA, B-1300 SS, B-1500 SS Compatible Water Filter HLF32 Filter System (sold separately)



**KMD-201AB** 

91000904

Compatible Bins:

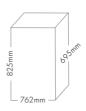
Production Capacity/24 h: 175kg

B-301SA,B-501SA,B-801SA

Compatible Water Filter HLF20

Filter System (sold separately)

B-1300SS ,B-1500SS



**ICE BINS** 

## **KM-470AJ-S**

Production Capacity/24 h: 480kg 91000907 Compatible Bins: B-501SA,B-801SA B-1300SS,B-1500SS Compatible Water Filter HLF32

B-501SA

217kg Storage


91000026





# KM-590DJ-S

Production Capacity/24 h: 590kg 91000909 Compatible Bins: B-801 SA, B-1300SS , B-1500SS Compatible Water Filter HLF32 Filter System (sold separately)







578kg Storage 91000053





B-1500 SS 680kg Storage 91000054



B-301SA

144kg Storage











Proudly distributed by

Ice Machines Australia

T: 1300 721 752

info@icemakers.com.au www.icemakers.com.au